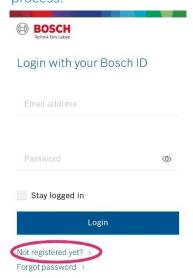


Personal Bosch ID Creation

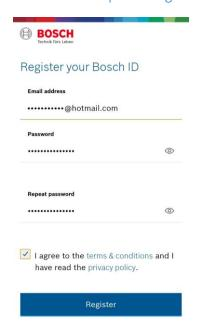
Please follow step 1 and 2 below to create a new personal Bosch ID:

Step 1: Create a new Bosch ID

 On the Bosch Login screen, press 'Not registered yet' to start the registration process:



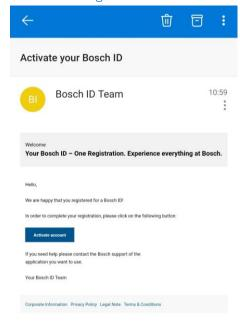
 Fill in your preferred email address and password, agree with the terms & conditions and press 'Register':



 You will now receive an email to activate your new personal Bosch ID

Step 2: Activate your new personal Bosch ID and log in with your credentials

 Activate your new personal Bosch ID account through the received email:



Log in with your new personal Bosch
ID inside the EasyControl app

The registration process is now complete!

Still experiencing problems with the app or do you have additional questions? Do not hesitate and contact our Customer Service:

technical-advice@uk.bosch.com