

ECHNICAL BULLETIN

PRODUCT: RIELLO RDB BURNERS

FITTING RIELLO RDB CROSS FIRING BURNERS:

Ensuring the burner is sealed to the mounting flange

When fitting a Riello cross firing burner that has an O-ring flange seal, please ensure the following guidance is observed:

NOTE: Always check that the O-ring (8-716-109-341-0) around the burner head is in good condition before presenting the burner to the flange.

▶ Push the burner into the flange (see Fig. 1).

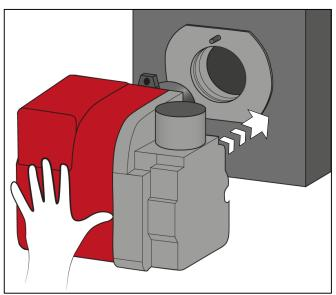


Fig. 1 Pushing in the burner

- Ensure that the O-ring seal is fully engaged into the flange before fitting the burner retaining nut.
- The seal between the burner and its mounting flange must form a gas tight seal to prevent leakage of potentially dangerous gases from the combustion chamber (see Fig. 2).

NOTE: The retaining nut may not pull the burner into the flange. The burner must be fully engaged in the flange before the retaining nut is fitted & tightened.

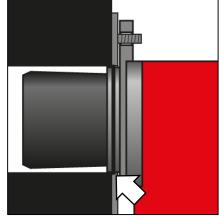


Fig. 2 Sealing the burner to the flange

Ensure the burner is supported in position whilst the retaining nut is fitted & tightened (see Fig. 3).

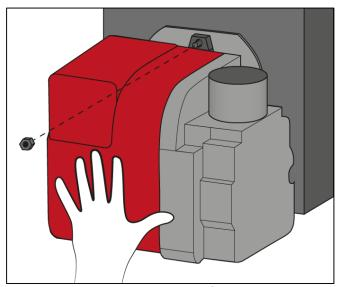


Fig. 3 Holding the burner in position & fitting the retaining nut

Whilst it is always our intention to fully assist, it is essential to recognise that all information given by the company in response to an enquiry of any nature is provided in good faith and based upon the information provided with the enquiry. We recommend that advice should always be checked with your installer or contract partner. Consequently, the company cannot be held responsible for any liability relating to the use or repetition of such information or part thereof. In addition, whilst making every reasonable effort to monitor the performance and quality of our supply, installation and service network, we do not accept responsibility for the workmanship or operation of any third party company that the company may have promoted either in conversation, e-mail or other communication. Similarly, the views and opinions expressed in communication with individuals within the company may not reflect that of the business as a whole.

Technical Services Tel: 0330 123 3366, Fax: 01905 752741, email: technical-advice@uk.bosch.com